

# **Technical Specifications – MAIN STAGE THEATRE**

## LOCATION:

The Dennis C. Moss Cultural Arts Center is located in the town of Cutler Bay

10950 Southwest 211<sup>th</sup> Street Cutler Bay, Florida 33189 For directions, please visit <u>https://The Moss Center.org/content/plan-your-visit</u>

Main Office- 786-573-5316 Box Office- 786-573-5300 Fax- 786-573-5330

## STAFF:

Managing Director- Eric Fliss – <u>Eric.Fliss@miamidade.gov</u> Assistant Theater Director- Joyce Fleming – <u>Joyce.Fleming@miamidade.gov</u> Production Manager-Office Manager- Vanessa Moreira – <u>Vanessa.Turnes@miamidade.gov</u> Box Office Manager- Dora Perry - <u>Dora.Perry@miamidade.gov</u> Front of House Manager- Stephanie Aponte - <u>Stephanie.Aponte@miamidade.gov</u> Building Maintenance Manager- Sixto Tamarit - <u>Sixto.Tamarit@miamidade.gov</u> Safety Security Supervisor – Juan Villegas - <u>Juan.Villegas@miamidade.gov</u> Marketing Manager- Nicolle Ugarriza – <u>Nicole.Ugarriza@miamidade.gov</u> Food & Beverage Manager- Jesse Royer - <u>Jesse.Royer@miamidade.gov</u>

## **OVERVIEW:**

The Main Stage Theater is a proscenium theatre with a single-purchase rigging system. Downstage of the plaster line is an apron as well as an adjustable Orchestra Pit lift. The Orchestra Pit can be set at stage level, at audience level for additional seating (standard), a lower position for a small pit position, or at the basement level when use of the full orchestra pit is necessary. Permanently installed orchestra shell ceilings utilize 4 linesets; the locations of which are indicated on the lineset schedule on pages 7 and 8. Access from backstage to Front-of-House Lobby and Audience Seating is through doors downstage left and right. The sprung dance floor construction is topped with 2 sheets of ¾" plywood and is covered with Masonite.

## **THEATER TYPE:**

Proscenium with adjustable hard portal border & hard legs (to resize proscenium opening)

#### **MAIN CURTAIN:**

Guillotine style with a center split, allowing for performers/speakers to be paged through onto the apron.

## LOAD IN / LOADING DOCK: The loading dock is located on the west side of the building

The loading dock consists of two side by side dock height loading bays 10' X 12', each equipped with electric dock levelers, and lights to illuminate into trailers/trucks. The loading bays open up to the 80' x 60' Scene Shop / Loading Area which is located directly stage left, 44' from stage.



A 1 ton stacking motor is available 10' to the left of Bay #1, inside the loading dock. Shore power is available within 50'.

# **BUILDING ENTRY / DELIVERIES / CHECKING –IN:**

The main point of entry to our building is through our Backstage entrance. Once parked please proceed around the back of the theater (towards canal). Our backstage door has a canopy above it that reads "BACKSTAGE'.

# STAGE:

The stage is a sprung floor built on rubber sleepers,  $2x \frac{3}{4}$ " layers of plywood topped with a black Masonite surface. \*\*\**Please note that screwing or drilling into the floor may incur additional charges.* 

Access to the Stage from Dressing Rooms is through doors located upstage left & right; loading access to the stage is through two double-wide doors from the Scene Shop / Loading Area.

## **STAGE DIMENSIONS:**

Height of proscenium opening: 34'-0'' adjustable w/ hard portal border. Width of proscenium opening: 51'-10-3/4'' adjustable w/ hard portal legs. Width of hard portal legs: 42' unless otherwise requested.

Width of entire Stage 77'-0"

Proscenium edge to Stage Right: 10'-0" Proscenium edge to Stage Left: 15'-0"

Distance from Downstage edge (curved) to Plaster line 5'-2 1/8" Distance from Downstage edge (curved) to back wall: 50'-11"

Distance from Plaster line to last lineset: 39'-0" Distance from Plaster line to back wall: 52'-4"

Stage floor to Fly floor, rear catwalk/ Pin rail platform: 41'-6" Stage Floor to loading bridge: 74'-6" Stage Floor to gridiron: 80'-4" Stage Floor to rigging beam: 87'-4- 3/8"

Please note that the fire curtain plane must always be kept completely clear of all objects. There can be no obstructions of any kind preventing the fire curtain from lowering all the way to the stage floor. Any concerns about this <u>must</u> be discussed with the Production Manager.

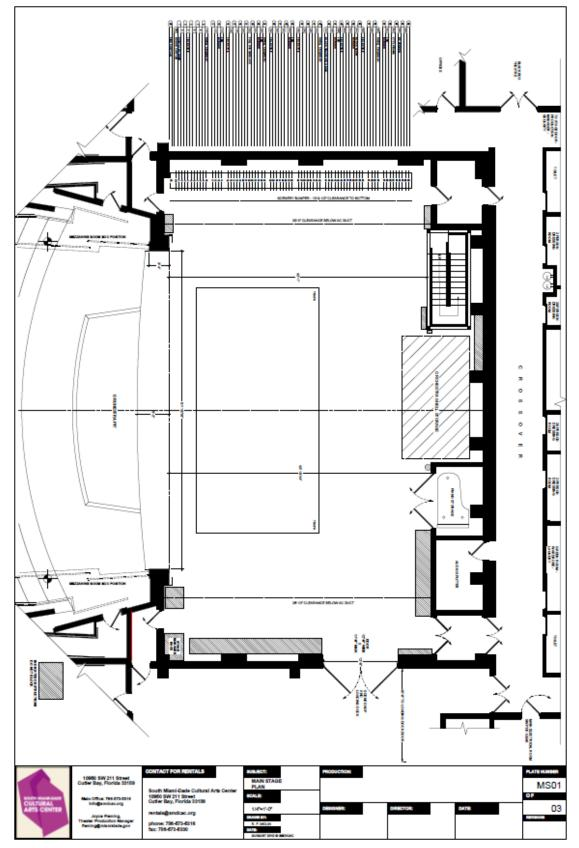
## **ORCHESTRA PIT:**

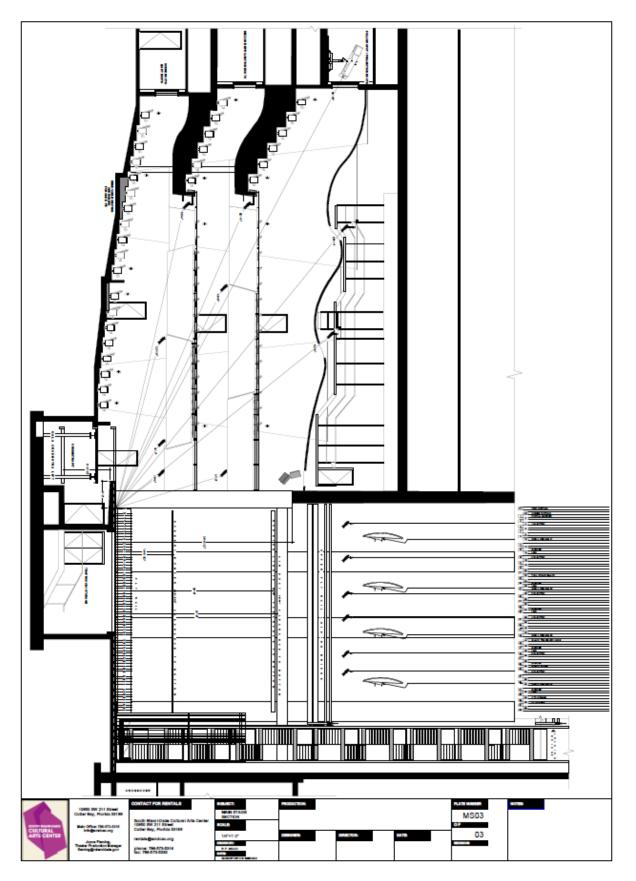
The adjustable height orchestra pit is a Gala Systems mechanical lift which can be positioned at any point from stage level to basement level. In its standard configuration, it is positioned at audience level with 36 reservable seats located on it (comprising rows AA & BB).

The Pit Lift is trapezoidal, with measurements of 11'-2" deep, 32'-9 1/4" wide upstage and 30'-2 1/4" wide downstage.

When the pit is at the basement level, there is additional space under stage which can be utilized for an expanded pit position. The total area (including the orchestra pit lift) is 50' wide x 18' deep x 8'-10" high. This is accessible on stage right by stairs or a small freight elevator, or on stage left by stairs.

# **GROUND PLAN:**





#### FLY SYSTEM/ RIGGING:

Counterweight system:

69- single purchase manual counterweight sets, with lines and arbors located stage right, along with upper and lower continuous lock rails and associated index strip lights which allow for operations from stage level or fly floor. Stage right can also serve as a mid-level loading rail.

69- 1.5" Schedule 80 pipe battens 60'-0" length All arbors capable of 1600# 60,000 pounds of steel counterweights

Pin Rail system: The pin rail runs on both sides of the stage at 41'-6" above the deck

01-Capstan winch- 1000#, 20 FPM, with footswitch, with 90' ¾" rope

Grid construction is of steel slats, and points can be created utilizing 6" diameter x 3' long schedule-80 pipe sections

## **AVAILABLE SOFT GOODS:**

The following soft goods hang on the main stage as per the house lineset schedule below. Please note: Re-hanging or re-positioning may result in additional labor charges and must be restored to house hang positions before the conclusion of the rental period/agreement.

Description	Quantity	Height	<u>Width</u>
Hard Portal border	1	20'	60'
Hard Portal legs	2	35'-6"	6'
Borders	7	15'	60'
Legs	14	36'	15'
Bi-part traveler	1	36'	60'
Cyclorama	1	30'	60'
Black sharks tooth scrim	1	28'	60'
Rosco Twin White RP screen	1	32'	60'

## **ADDITIONAL SOFT GOODS:**

The following soft goods are generally found in storage. Use may result in additional labor charges and must be returned to storage.

Description	Quantity	Height	Width
White sharks tooth scrim	1	30'	60'
Tabs (side masking)	10	36'	8'
Oval Cut drop (painted grey)	1	30'	60' with a 22' h x 25' W irregular oval cut

#### LINESET SCHEDULE 1of 2:

LINES	ET SCHEDU					
			The Dennis C. Moss	Cultural Arts ( SCHEDULE	Center	
Line	fr PL	delta	House Hang	Show Hang	Notes	Trim
FC	0' - 3"	-	Fire Curtain		motorized	
НС	1' - 0"	9"	House Curtain		59' W x 36' H	60'-0″
1	1' - 6"	6"	Portal Border		67'- 6" W x 20' - 0" H	42'-3"
2	2' - 0"	6"	Portal Legs		6'- 0" W x 35' - 6" H	35'-9"
3	2' - 6"	6"				
4	3' - 0"	6"	1st Electric			24'-0″
5	3' - 6"	6"				
6	4' - 0''	6"				
7	4' -6"	6"				
8	5' - 0"	6"				
9	5' - 6"	6"				
10	6' - 0"	6"	Shell Ceiling #1			
			EMPTY SPACE- TO A	LLOW SHELL T	O FLY	
11	7' - 0"	12"				
12	7' - 6"	6"				
13	8' - 0"	6"	Black Border	1	60'- 0" W x 15' - 0" H	37'-8"
14	8' - 6"	6"	Black Legs		15'-0"W x 35-6" H	35'-8"
	T	Γ	EMPTY SPACE	NO HANG PIPE		
15	9' - 6"	12"	2nd Electric			24'-0"
16	10' - 0"	6"				
17	10' - 6"	6"				
18	11' - 0"	6"	DS Movers (4)			25'-6"
19	11' - 6"	6"				
20	12' - 0"	6"				
21	12' - 6"	6"				
22	13' - 0"	6"	Full Stage Black		45'-0"W x 35'-6" H	35'-6"
23	13' - 6"	6"				
24	14' - 0"	6"	RP Seasonal Position			
25	14' - 6"	6"	Black Border		60'- 0" W x 15' - 0" H	38'-0"
26	15' - 0"	6"	Black Legs		15'-0"W x 35-6" H	35'-6"
27	15' - 6"	6"	Shell Ceiling #2			
			EMPTY SPACE- TO A	ALLOW SHELL T	O FLY	
28	16' - 6"	12"	3rd Electric			24'-0"
29	17' - 0"	6"				
30	17' - 6"	6"				
31	18' - 0"	6"				
32	18' - 6'	6"				
33	19' - 0"	6"				201.07
34	19' - 6"	6"	Black Border		60'- 0" W x 15' - 0" H	38'-0″

#### LINESET SCHEDULE 2 of 2:

	The Dennis C. Moss Cultural Arts Center						
	LINESET SCHEDULE						
fr PL	Line	delta	House Hang	Show Hang	Notes	Trim	
35	20' - 0"	6"	Black Legs		15'-0"W x 35-6" H	35'-6"	
		-	EMPTY SPACE-NO	HANG PIPE		100 0	
36	21' - 0"	12"	4th Electric			24'-0″	
37	21' - 6"	6"					
38	22' - 0"	6"					
39	22' - 6"	6"					
40	23' - 0"	6"					
41	23' - 6"	6"	US Movers (6)			26'-0″	
42	24' - 0"	6"					
43	24' - 6"	6"	Shell Ceiling #3				
	EMPTY SPACE- TO ALLOW SHELL TO FLY						
44	25' - 6"	12"	Black Traveler/Black Legs		60'- 0" W x 30' - 0" H		
45	26' - 0"	6"					
46	26' - 6"	6"	Black Border		60'- 0" W x 15' - 0" H	39'-0″	
47	27' - 0"	6"	Black Legs		15'-0"W x 35-6" H	35'-6"	
48	27' - 6"	6"					
49	28' - 0"	6"	5th Electric			24'-0"	
50	28' - 6"	6"					
51	29' - 0"	6"					
52	29' - 6"	6"	flies between ceiling #3 & #4 when orchestral ceiling is deployed				
53	30' - 0"	6"	Black Border		60'- 0" W x 15' - 0" H	39'-0″	
54	30' - 6"	6"	Black Scrim		60'- 0" W x 28' - 0" H		
55	31' - 0"	6"					
56	31' - 6"	6"	6th Electric - Cyc			29'-6"	
			EMPTY SPACE-NO	HANG PIPE			
57	32' - 6"	12"					
58	33' - 0"	6"					
59	33' - 6"	6"					
60	34' - 0"	6"	Shell Ceiling #4				
			EMPTY SPACE- TO ALLO	OW SHELL TO F			
61	35' - 0"	12"	Black Border		60'- 0" W x 15' - 0" H	39'-0"	
62	35' - 6"	6"	Black Legs		15'-0"W x 35-6" H	35'-6"	
63	36' - 0"	6"				201.0"	
64	36' - 6"	6"	Cyclorama		60' W x 30' H	30'-0″	
65	37' - 0"	6"					
66	37' - 6"	6"	RP Screen		60' W x 36' H	36'-0″	
67	38' - 0"	6"				0-1 -"	
68	38' - 6"	6"	Full Stage Black		60' W x 35' 6" H	35'-6"	
69	39" - 0"	6"	Traveler Track Storage				

## LIGHTING:

House Lighting Plot & Paperwork available as PDF on our rental page, <u>https://The Moss Center.org/venues/main-stage</u>

## **LIGHTING CONTROL:**

Console: ETC Gio @5 w/ full backup

House Light control: Paradigm Architectural Control system With touchscreens located Stage Left, Light Booth, and wired remote at the Lighting Console.

## **STAGE LIGHTING FIXTURE INVENTORY:**

20- ETC Source4 10°
20- ETC Source4 14°
5- ETC LED Series 3, Lustr X8 - 14°
29- ETC Source4 19°
5- ETC LED Series 3, Lustr X8 - 19°
10- ETC Source4FWD (2<sup>nd</sup> shin in the Booms)
61- ETC Source4 26°
88- ETC Source4 36°
12- ETC Source4 15°-30° Zoom
14- ETC Source4 25°-50° Zoom
60- ETC Source4 PAR EA (MFL)
08- ETC Source4 PAR EA (WFL)

07- Altman 4-cell Sky Cyc Units 04- Altman Q-LITE Halogen Floodlight

34- ETC Desire Lustre+ LED wash fixtures w/45° field diffuser

#### **MOVING LIGHTS:**

12- Robin DLS profile (rental fees & additional labor hours apply)

#### **FOLLOW SPOTS:**

2- Lycian 1290- 2000w Xenon Long Throw Followspots (rental fees & additional labor apply)

## LIGHTING FIXTURE ACCESSORIES:

20- Source4 PAR; Extra Wide Flood Lens 69- Source4 PAR; Wide Flood Lens 09- Source4 PAR; Medium Flood Lens 94- Source4 PAR; Narrow Spot Lens 92- Source4 PAR; Very Narrow Spot Lens 20- A-Size Source4 Template Holder 10- B-Size Source4 Template Holders 06- A-Size Source4 Glass Gobo Holders 06- B-Size Source4 Glass Gobo Holders 20- Donut for Source4 09- Drop-In for Source4 03- EDLT 19° Source4 Lens tubes 03- EDLT 36° Source4 Lens tubes 10- 6.25" Half Top Hat 20- 6.25" Top Hat 20-7.5" Top Hat 23-12" Top Hat 20- Barndoor for Source4 PARs

## **SPECIAL EFFECTS:**

02- UltraTec Touring Hazer with fan *(rental fees apply)*02- UltraTec Stage Fogger with pipe hangers and fan *(rental fees apply)* 

#### **CUE LIGHT SYSTEM:**

6x toggle switches with pilot lights, located in the stage left rack. Cue light receptacles are located throughout the theater.

#### **POWER DISTRO:**

01- Lex 100-amp 3 Phase distro panel 04- Lex Products 20-amp 3 Phase GFCI Quad Stringer 04- 50' extensions

01- Lex products 20-amp 3 Phase GFCI Gang Box

## LIGHTING CABLE (not in use):

#### Stage Pin Cable:

01- 5' Stage Pin Extension 05- 10' Stage Pin Extension 15- 25' Stage Pin Extension 12- 50' Stage Pin Extension 02- 75' Stage Pin Extension 08- 100' Stage Pin Extension 07- Stage Pin Two-fer

#### Mult-Cable:

1-10' Socopex Cable Extensions
2-20' Socopex Cable Extensions
2-50' Socopex Cable Extensions
3- Male Socopex Cable Break-ins
4- Female Socopex Cable Break-outs

## DMX Cable:

01- 5'-0" - DMX512 Data Cable 20- 10'-0"- DMX512 Data Cable 08- 25'-0"- DMX512 Data Cable 20- 50'-0"- DMX512 Data Cable 01- 250'-0"- DMX512 2 channel snake

#### POWERCON Cable:

10- 3' PowerCon Cable
15- 6' PowerCon Cable
20- 10' PowerCon Cable
02- 50' PowerCon Cable
38- 3' PowerCon to Edison Cable

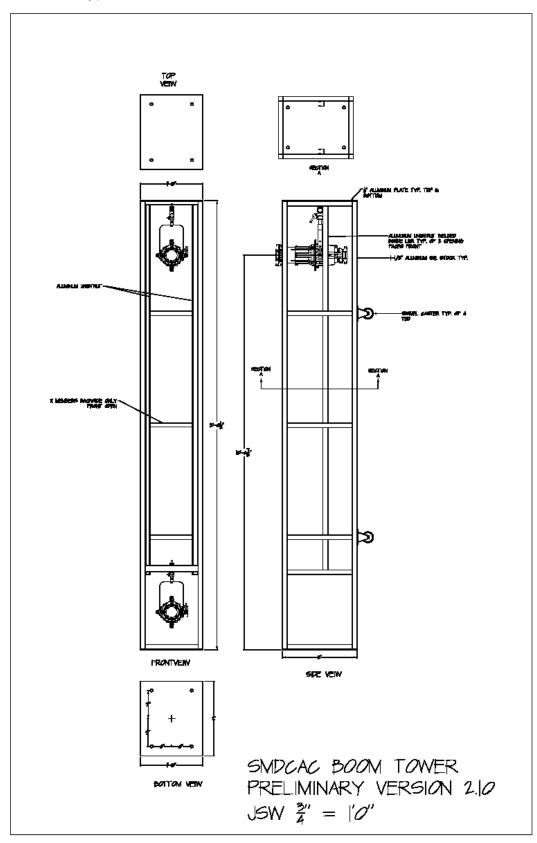
#### <u>Adapters:</u> 05- Female Edison to Male stage pin 02- Male Edison to Female stage pin

## **LIGHTING HARDWARE:**

- 10- Schedule 40 Pipe, 10' length for booms w/ tie offs
- 02- Schedule 40 Pipe, 5' length for rolling rover boom bases
- 04- Schedule 40 Pipe 4' length
- 10- 50 lb. Square Flat Boom Base
- 02- Rolling Rover Bases
- 02-10' Thomas truss sections

## LIGHTING HARDWARE CONTINUED:

10- 12' tall Boom trusses 6 Units each - See Plot (hung with 5x 36° Source4 fixtures for shins, mids, and highs & 1x 26° Source4 fixture at top)



## **STAGE EQUIPMENT:**

01- 30'- Aerial Work Platform, push around (Brand; Genie ) 01- 40'- Aerial Work Platform, push around (Brand; Genie ) Battery operated, with built in 110 volt charger included; outriggers included. 01-10'- Fiberglass A frame ladder 02-8'- Fiberglass A frame ladder 01-6'- Fiberglass A frame ladder

#### DANCE FLOORS: (rental fees apply)

60' wide x 30' deep; Full stage Rosco dance floor; two sided (Black/Grey) 60' wide x 30' deep; Full stage Rosco dance floor; (White)

#### CHAIRS/STOOLS: (rental fees apply)

08-30" stools, espresso brown 02-30" stools, natural finish 04-30" stools, painted black

04-24" stools, natural finish 04-24" stools, painted black

12-straight back café chairs, cherry brown finish 4-straight back, black chairs

#### **ORCHESTRA SHELL:**

Wenger Diva concert shell including adjustable 9 tower side walls, 4 ceiling pieces with integrated downlight system.

#### **ORCHESTRA EQUIPMENT (WENGER): (rental fees apply)**

100- Black padded 17.5" orchestra chairs10- Black padded cello 18.5" orchestra chairs100- Music stands110- Music stand lights

01- Conductors platform

01- Conductors music stand

01- Conductors stool

## **ELECTRICAL**

## <u>COMPANY SWITCHES:</u> <u>Please note: Additional electrical charges may apply.</u>

#### Upstage Left back wall:

01-100amp 3 phase panel, w/ cam-loc connections

Upstage Right back wall: 01- 100amp 3 phase panels, w/ cam-loc connections

Upstage Left: 03- 400amp 3 phase panels, w/ cam-loc connections

Downstage Left: 01- 100amp 3 phase panels, w/ cam-loc connections 01- 100amp 3 phase panels, w/ cam-loc connections ground isolated for audio usage

#### **SHORE POWER:**

Loading Dock, 10' from loading bays: 01- 400amp 3 phase panels, w/ cam-loc connections 01- 100amp 3 phase panel, w/ cam-loc connections 01- 200amp 3 phase panel, w/ cam-loc connections

Outdoors, East side adjacent to plaza area: 01- 200amp 3 phase panel, w/ cam-loc connections 04- 20amp circuits

## AUDIO:

The South Miami-Dade Cultural Arts Center in Miami is equipped with separate Sound and Communication (S&C) systems serving the house, stage areas, backstage areas, dressing rooms and lounges, control rooms, broadcast position (receiving/loading dock area), production offices and public areas.

#### Sound Pressure Levels:

Sound engineers are responsible for maintaining sound level limits for the safety and enjoyment of patrons. The maximum sound level allowance is **95dbA**.

## Performance Loudspeaker Systems:

The house is served by a primary center d&b audiotechnik loudspeaker array and primary loudspeakers placed at the left and right sides of the proscenium. This is supplemented by EAW near-fill loudspeakers concealed in the stage edge and pit lift, along with recessed ceiling loudspeakers at the sides and deep under balcony seating areas. There are also side-fill and d&b audiotechnik subwoofer loudspeakers located to either side of the proscenium.

Dedicated programmable digital loudspeaker signal processors providing equalization, time delay, phase, and gain adjustment are provided for all permanent and portable loudspeaker systems. These processors are in the Sound Booth. Adjustment of the entire loudspeaker system is possible via notebook computer.

Center Cluster: 08-d&b audiotechnik Ti1OL loudspeakers & 02- d&b audiotechnik TiSUB subwoofers Left and Right: 06- Qi7 loudspeakers & 06-EAW UB12 (Orchestra, Mezzanine and Balcony levels) Sub: 02- d&b audiotechnik J-Sub Subwoofer (Orchestra level Only) Under Balcony: 15-Tannoy CMS50 ICT

## Stage Monitors: (rental fees apply)

d&b audiotechnik: 08- M4 floor monitors 04- E8 front fill or dance side fills 02- Side fill Q7/Qsub combo

## House Sound Console:

Avid Digidesign SC48 remote w/dual PSU

## **Control Positions:**

There are two sound reinforcement control positions in the main stage theater: 1-Sound Control Room (There is a  $4' \times 4'$  window which opens).

2-Audio Pit- Mix Position 14' w x 5'8" or 8'7" deep, 56' from D.S. Center. This option requires removal of audience seating, and will increase labor costs, as well as reduce seating by 35 seats.

## **Outboard Equipment, Playback Components:**

Denon 5400 dual CD player

# Performance Loudspeaker System Optimization Processing Components:

Dual Channel Graphic Equalizer (GEQ-1) dbx 1231 Digital Loudspeaker Signal Processor, 8x8 (DSP-1)

## AUDIO continued...

## Performance Loudspeaker System Optimization Processing Components continued:

8-input by 8-output loudspeaker processor providing digital delay, crossover filters, parametric equalization and limiting with balanced analog inputs and outputs. Signal routing and processing functions are addressed via the front panel controls or RS-232 interface. BSS Soundweb software; 04- BSS 9088

## Programmable Loudspeaker Controller Interface (LC-1):

R-1 d&b loudspeaker remote for control of DSP-1 digital system processors at equipment rack in Sound Control Room. 1-BSS 9010

## Microphones, DI's, and Accessories:

08-Shure SM 58 02- Shure Beta SM 58 10- Shure SM 57 01-Shure SM87 04-Sennheiser E835 03-Sennheiser E 604 02-Shure KSM 137 01-Shure Beta SM 91 01-Shure Beta SM 52A 04-Sennheiser MD 421-II 02-Shure KSM 137 02-Shure 141 (stereo matched pair) 02-Shure KSM 32 04-Audix SCX-1 CMP (2 stereo matched pairs) 12- ShureMX202B/C Microflex overhead microphones 02-AKG 414 XLS (stereo matched pair) 05-Crown PCC 160 01-AKG CGN 99 C/L podium mic 01-RTA 420

02-DPA 4099P (stereo matched pair) 04-DPA d:fine dual ear Omni 4066 (beige) w/DAD 6010 04-DPA d:fine 4266 (beige) w/DAD 6010

02- Radial JDI Duplex stereo direct boxes02- Radial Pro D2 stereo direct boxes02- Radial Pro48 active direct boxes04- Radial Pro Di passive direct boxes

## Wireless Microphones: (rental fees apply)

02-ShureULXD4QJ50 band 7=572-636Mhz 08- SM58 handheld transmitters 08- Body pack transmitters 08- Sennheiser ME104 condenser clip-on cardioid microphones, 08-Instrument cables

## AUDIO PROGRAM MONITOR /PAGING SYSTEM:

The audio program monitor/paging system is an integrated public address system which feeds loudspeakers distributed throughout the technical backstage area, control and equipment rooms, dressing rooms, lounges, offices, and other support locations. Many areas, such as dressing rooms, offices, and other technical areas are provided with local wall mounted volume controls.

#### **PRODUCTION STAGE INTERCOM:**

A four-channel production intercom system is provided with receptacles serving the stage, backstage areas, audience area, control and equipment rooms and technical offices.

- 10- Wireless dual channel belt packs
- 10- Wired single channel belt packs
- 04- Wired dual channel belt packs
- 10- Single muff- Headsets
- 02- Ultra light- Headsets

Paging and program sound are available to all dressing rooms and backstage areas. Paging position is at SL Stage Manager's Console, or from the FOH booth position.

#### **DRESSING ROOMS**

All dressing rooms are located upstage of the stage house on the same ground floor. All dressing rooms are located on stage level. All are equipped with mirrors, chairs, lights, counters and/or tables, and clothes racks. See Backstage Dressing Room Hallway drawing for locations and details.

02- Principal Dressing Rooms (10' x 10') with private bathrooms and showers can accommodate 1-3 people per room at make-up mirrors.

02- Chorus Dressing Rooms with private bathrooms and showers; can accommodate up to 30 people per room at make-up mirrors.

#### <u>GREEN ROOM/ WARDROBE/LAUNDRY ROOM:</u>

#### Please note: We do not provide laundry detergent or dryer supplies

Hospitality equipment – tables and chairs for up to 30 people Refrigerator, Microwave, Sink, Coffee machine, Tea pot 02-washers 02-dryers 01- Jiffy 4000 steamer 02 -irons and ironing boards 10 -heavy duty Z type rolling wardrobe racks

#### <u>WI-FI:</u>

There is free and open Miami Dade County Wi-Fi throughout the building.

## PHONES:

On request- Dressing rooms may be equipped with a phone for local dialing only.

## PARKING:

On non-performance dates, parking for meetings is available in the East lot, next to the theater.

#### **NEARBY HOTELS:**

The Dennis C. Moss Cultural Arts Center has obtained preferred rates at the following hotels:

La Quinta Inns & Suites Cutler Bay (walking distance) 10821 Caribbean Blvd. Miami, Fl 33016 1-800-531-5900 www.lg.com

Hampton Inn & Suites- Miami South Homestead 2285 NE 9<sup>th</sup> Street Homestead, Fl 33033 305-257-7000 305-257-7200 fax <u>HSTFL Hampton Suites@hilton.com</u> Use client ID# 0002735310 to receive a specially negotiated rate